Grade 1 Phonics Word Study Workshop Student Activities Unit 2 Week 1









Read, listen, or view:

- □ Heidi song: Letter E Song
- Interactive Learning Game: Short e



Listen to the **short e** sound in each word: egg, bed, leg, set, peck, well, pet, wet.

- Write the letters that stand for the sound **short e** as you say the sound.
- Listen to, sing and dance to the Heidi song.
- Play the interactive game working on the sound that you learned.


*You may capture your thinking below or in your ebook in Benchmark Universe.



Grade 1 Unit 2 | Week 1 | Day 1

Practice

Listen, think, and write about the following:



Great job! See you tomorrow.







focus

Read, review, and practice:

Read, review, and practice the High Frequency Word Routine with the following words: are, said, two, look, my.

High Frequency Word Routine		
STEP 1: Say		
Example: Point to the word. This is the word boy .		
What is the word?		
STEP 2: Spell		
• Example: The word boy is spelled b-o-y. Spell		
the word as I point to each letter: b-o-y .		
STEP 3: Read		
Example: Now read and spell the word boy .		
STEP 4: Write		
• Example: Write the word boy as you spell it		
aloud.		
STEP 5: Practice		
Example: Use the word boy in an oral sentence.		



*You may capture your thinking below

or in your ebook in Benchmark Universe.



Listen, read, and write about the following:

- Read the High Frequency words: are, said, two, look, my.
- Say or write a sentence for each word.
- Listen to the Heidi Song for the words: are, said.







Grade 1

You did it! Wahooo




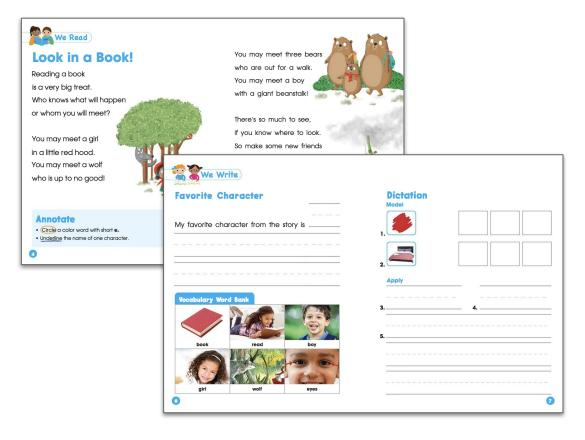




Focus

Read We Read & We Write: **Look in a Book!** from My Reading and Writing, pages 4–7.





Think, talk, and write about the

following:

- Pages 4–5 Circle words with short
 e.
- Pages 4–5 Underline the name of one character.
- Page 6 Write about your favorite character from the story. Use the word bank to help you.
- Page 7 Write the words red and bed, one letter per box and on the lines.
- Page 7 Write a sentence for the word red or bed.

*You may capture your thinking below or in your ebook in Benchmark Universe.



Grade 1

Unit 2 | Week 1 | Day 3

Practice

Avesone! Nice work today.







Focus

Read the Decodable Text: When Red Hen Fell.






practice

Think, talk, and write about the following:

- Page 9 Read the short e words.
- Page 9 Find the words look, my, said, and two in the book.



lanchm

Looking good! Keep up the great work.

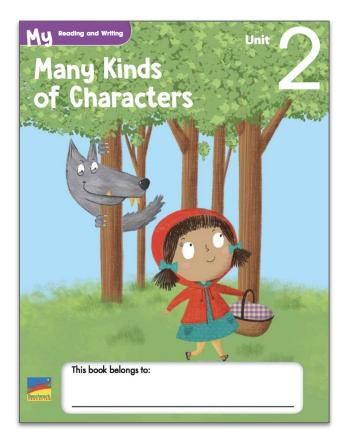






Focus

Read I Read & I Write: **Little Red** from My Reading and Writing, pages 8–13.



Read		
Little Red	"Look!" said Little Red.	
"Look!" said Little Red.	"Grandma is in bed.	
"I see a big, bad wolf.	I see two big eyes.	
I have to get to my grandma's house fast."	I see two big ears."	
I Write Retell		Write the story of Little Red.
A STATE OF A	bened in the story.	
	N	
)-	
	+	
	+	
		Student Self-Check I used words with short e. I used words from the vocabulary word bank. I worde what Utile Red saw and did.
Ø		6

© Benchmark Education Company, LLC | All rights reserved. Not Authorized for Reproduction

Think, talk, and write about the following:

- Read the text aloud.
- Pages 8–11 Circle words with short e.
- Retell what Little Red did.
- Page 12 Draw what happened in the story.
- Page 13 Write what happened in the story.

*You may capture your thinking below or in your ebook in Benchmark Universe.



Grade 1 Unit 2 | Week 1 | Day 5

Practice

Great week! See you soon.